Study of various synergistic drug mechanisms in disordered protein-related diseases

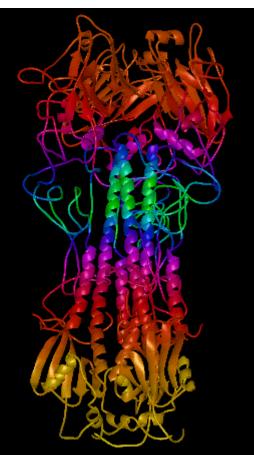
> Daniel Lu Mentor: Dr. Gil Alterovitz 6th Annual PRIMES Conference

Intro – Disordered Proteins & Disease

- Intrinsically Disordered Proteins are highly prevalent in certain diseases, especially:
 - Cancer
 - Neurodegenerative Disease
 - Cardiovascular disease (CVD)
 - Diabetes

• The Molecular Recognition Feature (MoRF) is a disordered region involved w/ binding

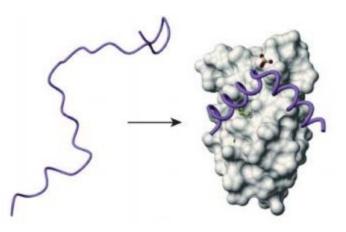
A 3-D model of hemagglutinin, an IDP






Intro – Drug Synergy

- Administering many drugs together doesn't always produce additive effect
- Drug Synergy is when two or more administered drugs have a more than additive effect.

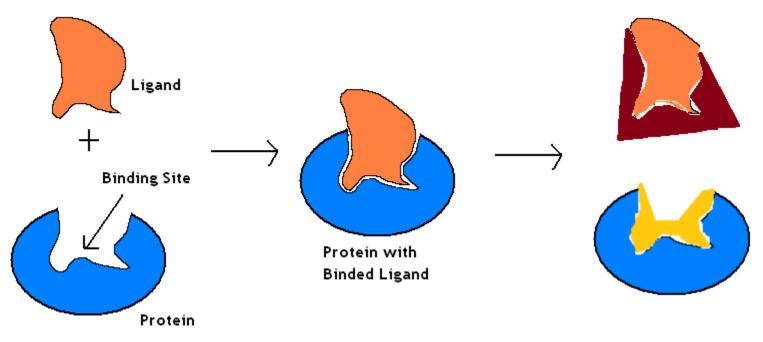


IDP binding to ordered protein



Intro – Drug Synergy

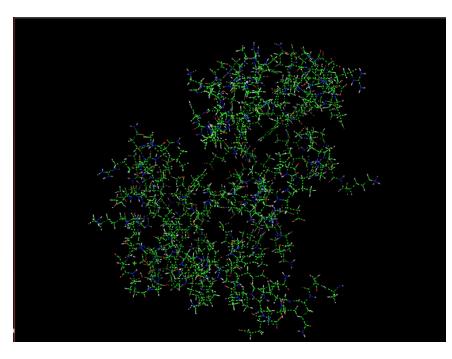
Synergy by binding to both the MoRF and its interactor



• Also by attacking different steps of the disease

Methods – Drugs Mimicking MoRF

- How do you find drugs to mimic the MoRF?
 - Find 3-D Structure Model (Protein Data Bank) of IDP
 - Isolate MoRF
 - Compare drugs to MoRF (Spectrophore)
 - Sort drugs as effective or ineffective (Support Vector Machine)

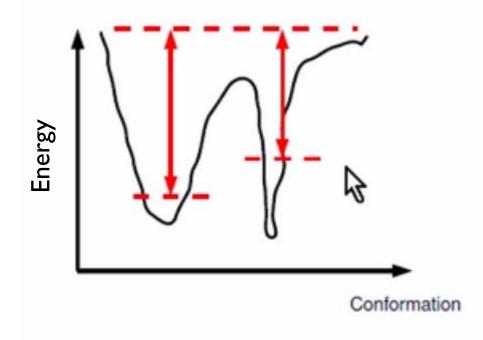


3-D rendering of an IDP



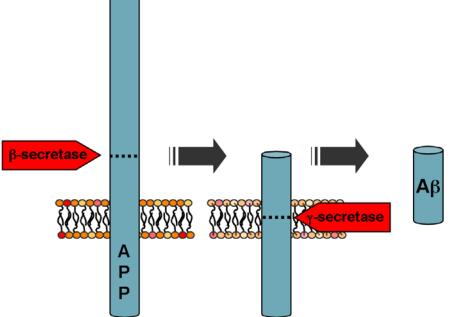
Methods – Docking

- Finding Drugs that will bind
 - Find 3-D Structure (PDB) of Protein & Drug
 - Calculate binding affinity: <u>how much energy is</u> <u>released</u>



Results – Alzheimer's Disease

- Alzheimer's is a neurodegenerative disease that causes memory loss
- Amyloid-beta (Aβ) is an IDP highly implicated in the disease

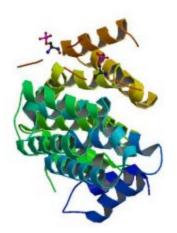


Production of Amyloid- β with β -secretase from Amyloid Precursor Protein (APP)

Results – Alzheimer's Disease

- Beta-secretase binds to GGAI for transport
- Amyloid-β binds to leukocyte

immunoglobulin-like receptor B2 (LilrB2)



• <u>Results for Synergy</u>

Beta-secretase & GGAI

Mimicking Beta-secretase (c-terminus), binding to GGAIVHS site

Drug Name	Predicted Similarity	Binding Affinity
RU83876	0.912	-7.2

Mimicking Amyloid- β , binding to LilrB2

Drug ID	Predicted Similarity	Binding Affinity
ZINC_16051964	0.917	-7.6

Results – HIV

 Human Immunodeficiency Virus (HIV) is a STD, global epidemic

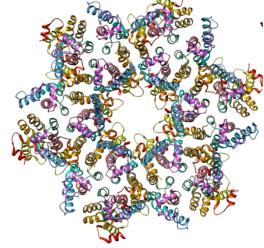


Diagram of HIV-1 nucleocapsid

- HIV-1 nucleocapsid is a disordered protein
 - Binds to DNA and RNA strands to propagate disease

• <u>Results for Synergy</u>

Mimics c-TAR DNA and binds to hiv-I nucleocapsid (NC)

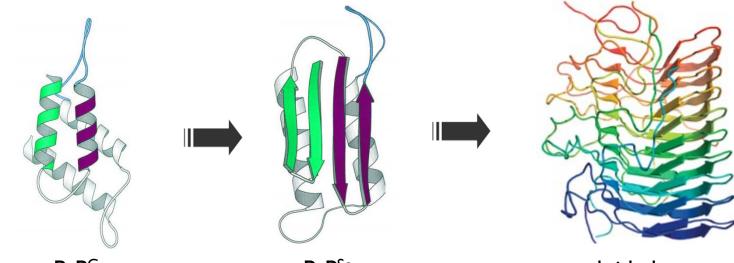
Drug Name	Predicted Similarity	Binding Affinity
Adenosine pentaphosphate	0.924	-6.7

Mimics zinc fingers of hiv-I nucleocapsid (NC), binds to DNA

Drug Name	Predicted Similarity	Binding Affinity
RU83876	0.900	-6.5

Results – Prion diseases

- PrP (major prion protein)
 - PrP^C stands for Common or Cellular, properly folded
 - PrP^{Sc} stands for Scrapie, causes disease, protease-resistant
- PrP^{Sc} aggregate extracellularly, forming amyloid plaques



PrP^C

PrP^{Sc}

amyloid plaque

Mimics human prion 61-84 aggregation site to bind to whole human prion protein

Drug ID	Predicted Similarity	Binding Affinity
ZINC_53683321	0.917	-7.2

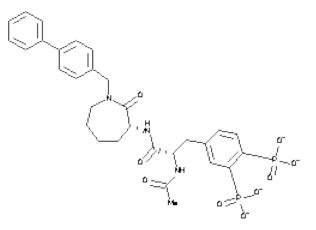
Full Results

Disease	Drug Name (ZINC_ID)	Structural Similarity (probability out of I)	Binding Affinity (kcal/mol)
	RU83876 (ZINC_53683662)	0.89398	-9.1
HPV	4-(N,N-Dimethylamino) Cinnamoyl-Coa (ZINC_96006116)	0.89907	-8.2
	RU83876 (ZINC_53683662)	0.91188	-7.2
Alzheimer's	[1-Hydroxy-2-(1,1':3',1"- Terphenyl-3-Yloxy)Ethane-1,1- Diyl]Bis(Phosphonic Acid) (ZINC_16051964)	0.91684	-7.6
	10058-F4 (ZINC_2536881)	-proven-	-proven-
Myc-Max Cancer	Trans-6-(2-Phenylcyclopropyl)- Naphthalene-2-Carboxamidine (ZINC_6581941)	0.92263	-8.0
	Sialic Acid (ZINC_3793840)	-proven-	-5.5
Influenza	3-(3,5-Dibromo-4-Hydroxy- Benzoyl)-2-Ethyl-Benzofuran-6- Sulfonic Acid [4-(Thiazol-2- Ylsulfamoyl)-Phenyl]-Amide (ZINC_95544211)	0.91723	-8.6

Full Results continued...

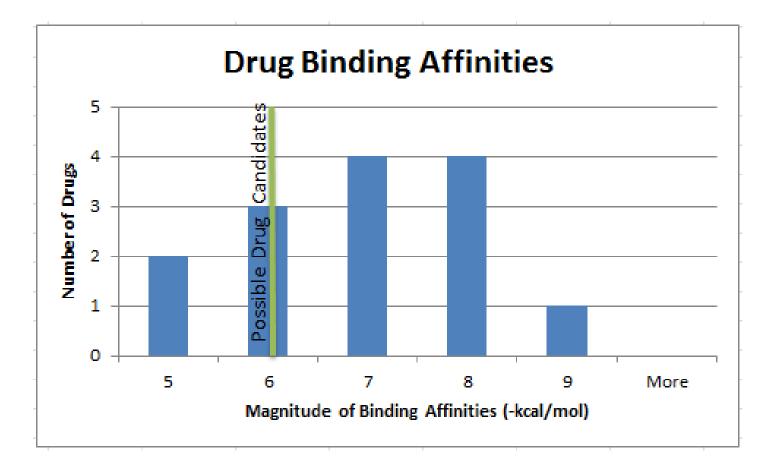
Disease	Drug Name (ZINC_ID)	Structural Similarity (probability out of I)	Binding Affinity (kcal/mol)
HIV	Adenosine pentaphosphate (ZINC_58632138)	0.92387	-6.7
	RU83876 (ZINC_53683662)	0.89963	-6.5
	Hexanoyl-Coenzyme A (ZINC_96006061)	0.91835	-6.3
E. Coli	Uridine-5'-Diphosphate-N- Acetylmuramoyl-L-Alanine-D- Glutamate (ZINC_96006048)	0.89854	-8.8
Diabetes	PI-(Adenosine-5'-P5-(Uridine- 5')Pentaphosphate (ZINC_96006101)	0.92460	-7.9
	Anthracene (ZINC_01586329)	0.92210	-5.8
Prion* Diseases (TSE's)	{4-[2-Acetylamino-2-(3- Carbamoyl-2- Cyclohexylmethoxy-6,7,8,9- Tetrahydro-5h- Benzocyclohepten- 5ylcarbamoyl)-Ethyl]-2- Phosphono-Phenyl}-Phosphonic Acid (ZINC_53683321)	0.91683	-7.2

Multiuse Drug - RU83876



RU83876 (ZINC_53683662)

Results – Drug viability



- -6.5 kcal/mol is considered "lead candidate for drug development"
- II out of I4 drugs meet this threshold

Discussion – statistical significance

Disease	Drug Name (ZINC_ID)	p-Value (successes/total random trials)
	RU83876 (ZINC_53683662)	3.33067e-16 (95/100)
HPV	4-(N,N-Dimethylamino) Cinnamoyl- Coa (ZINC_96006116)	7.77156e-16 (96/102)
	RU83876 (ZINC_53683662)	3.33067e-16 (97/100)
Alzheimer's	[1-HYDROXY-2-(1,1':3',1"- TERPHENYL-3-YLOXY)ETHANE- I,1-DIYL]BIS(PHOSPHONIC ACID) (ZINC_16051964)	3.33067e-16 (95/100)
Myc-Max Cancer	Trans-6-(2-Phenylcyclopropyl)- Naphthalene-2-Carboxamidine (ZINC_6581941)	3.33067e-16 (92/100)
Influenza	3-(3,5-Dibromo-4-Hydroxy- Benzoyl)-2-Ethyl-Benzofuran-6- Sulfonic Acid [4-(Thiazol-2- Ylsulfamoyl)-Phenyl]-Amide (ZINC95544211)	3.33067e-16 (100/100)

Discussion – statistical significance

Disease	Drug Name (ZINC_ID)	p-Value (successes/total random trials)
HIV	Adenosine pentaphosphate (ZINC_58632138) RU83876	6.88338e-15 (87/100) 4.44089e-16
	(ZINC_53683662) Hexanoyl-Coenzyme A (ZINC_96006061)	(89/100) 3.33067e-16 (98/100)
E. coli	Uridine-5'-Diphosphate-N- Acetylmuramoyl-L-Alanine-D- Glutamate (ZINC96006048)	3.33067e-16 (100/100)
Diabetes	PI-(Adenosine-5'-P5-(Uridine- 5')Pentaphosphate (ZINC96006101)	3.33067e-16 (100/100)
	Anthracene (ZINC_01586329)	6.54932e-12 (83/100)
Prion	{4-[2-Acetylamino-2-(3-Carbamoyl- 2-Cyclohexylmethoxy-6,7,8,9- Tetrahydro-5h-Benzocyclohepten- 5ylcarbamoyl)-Ethyl]-2-Phosphono- Phenyl}-Phosphonic Acid (ZINC53683321)	3.33067e-16 (90/100)



Conclusion

- Promising results for drug pairs
- Future Work
 - Additional tests for Statistical Significance
 - Expanding Functionality of Pipeline
 - Inhibiting Aggregation like Prion Proteins
 - Wet Lab Validation

Conclusion



The plushie army of diseases out to get us

- Promising results for drug pairs
- Future Work
 - Additional tests for Statistical Significance
 - Expanding Functionality of Pipeline
 - Inhibiting Aggregation like Prion Proteins
 - Wet Lab Validation

Acknowledgements

- MIT PRIMES
- Chief Research Advisor Pavel Etingof
- Program Director Slava Gerovitch
- Computer Science Section Faculty Coordinator Srini Devadas
- Dr. Gil Alterovitz
- Parents
- PRIMES & RSI alumni
- Other members of Dr. Alterovitz's PRIMES group

End



c-Myc-Max dimer recognizing DNA

Max

- 10058-F4 with c-myc dimerization inhibition
- Sialic acid as an influenza inhibitor

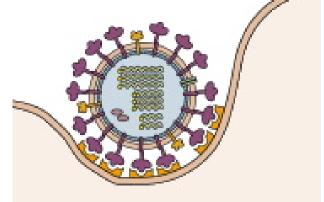


Diagram of hemagglutinin, an IDP for influenza

Extra Results – HPV

- Human Papillomavirus (HPV) is a STD, cancer
- E6 is an IDP of HPV
 - Interacts with E6-AP ubiquitin-protein ligase

• <u>Results for Synergy</u>

Mimicking E6, binding to E6AP

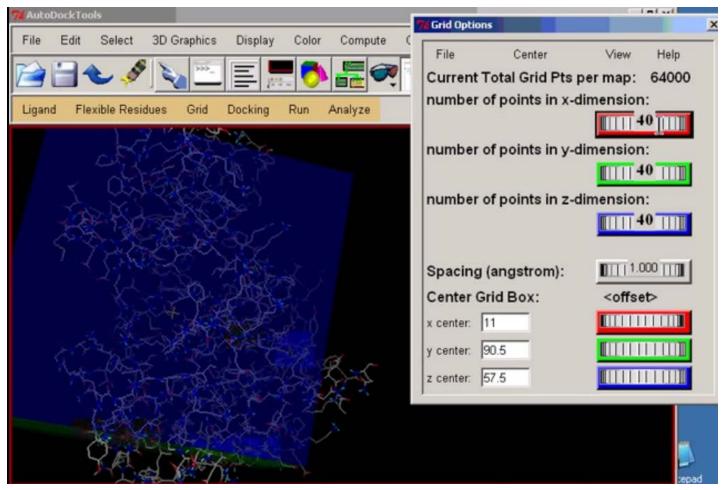
Drug Name	Predicted Similarity	Binding Affinity
RU83876	0.894	-9.1

Mimicking E6AP, binding to E6

Drug ID	Predicted Similarity	Binding Affinity
ZINC_96006116	0.899	-8.2

Extra Methods - Autodock

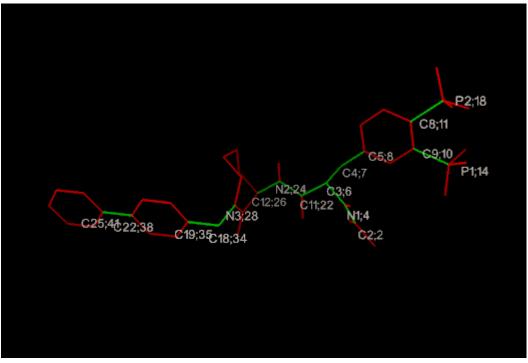
Grid box determining binding region



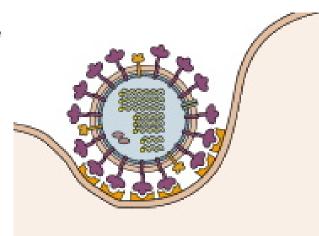
Extra Methods - Autodock

 Model of ZINC_53683662 with colorcoded bonds

• Green – rotatable Red – unrotatable



Extra Results – Influenza



Hemagglutinin, IDP/glycoprotein

- Binds to cell receptors to facilitate entry of the flu
- <u>Results for Drug Synergy</u>

Mimicking hemagglutinin binding to sialic acid

Drug Name	Predicted Similarity	Binding Affinity
ZINC_96006030	0.84422636989	

Mimicking antibody binding to hemagglutinin

Drug Name	Predicted Similarity	Binding Affinity
ZINC_		

Extra Results – Thrombin & Cancer

 Thrombin is a protein that increases metastasis of tumors

- Binds to hirudin, an IDP
- Previous work by Anvita Gupta

<u>Results for Drug Synergy</u>

Mimicking hirudin, binding to thrombin (Anvita's/FDA)

Drug Name	Predicted Similarity	Binding Affinity
Dabigitran	0.8911	-6. I

Mimicking thrombin, binding to hirudin